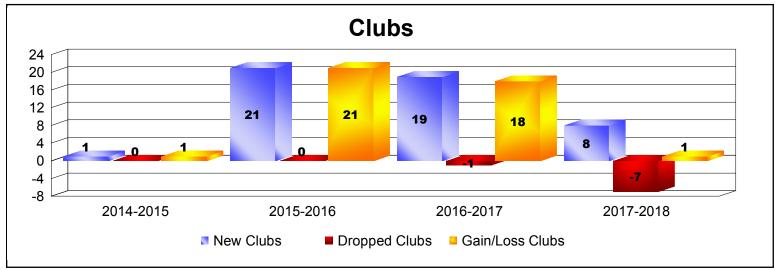
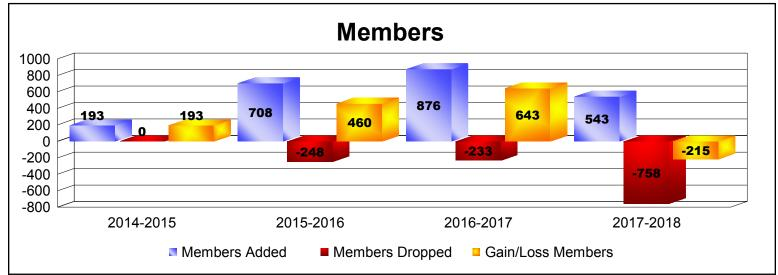
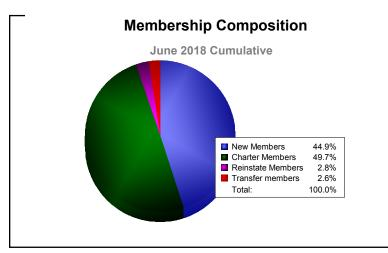
District 392

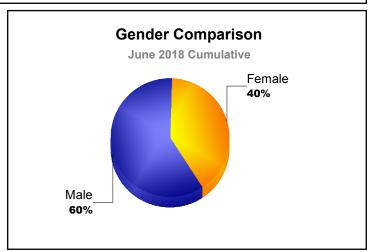
As of June 2018 Cumulative

Year	New Clubs	Dropped Clubs	Gain/ Loss Clubs	New Members	Charter Members	Reinstate Members	Transfer Members	Total Member Added	Total Members Dropped	Gain/ Loss Members
2014-2015	1	0	1	0	193	0	0	193	0	193
2015-2016	21	0	21	66	642	0	0	708	-248	460
2016-2017	19	-1	18	288	572	0	16	876	-233	643
2017-2018	8	-7	1	244	270	15	14	543	-758	-215
Average	12	-2	10	150	419	4	8	580	-310	270









MBR0065 Page 1 of 1 8/27/2018 9:25:45AM